Golden Triangle Woodturners Club - Denton Texas

# THE WOODTURNER

FIRST MEETING: 7:00 PM

Genter for the Visual Arts

TELEPHONE
(940) 387-7062

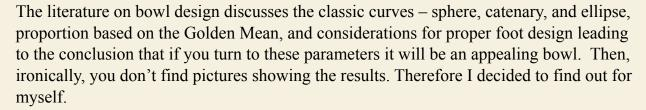
May 2013

Issue No. 2-5

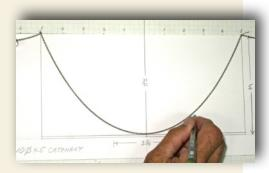
www.goldentrianglewoodturners.org



"Exploring the Classic Curves in Open Form Footed Bowl Design"



The demonstration will cover how to draw each of the curves and make templates for turning including the foot to proportion. We will look at 21 bowls where the height is held constant and the diameter varied over a range to compare the curves and introduce the concept of an aspect ratio to identify differences and similarities of each curve over the range of diameters. Then we will look at another dozen or so bowls where we increase both the height and diameter.



Making a templet

Let's have some fun and a lot of interaction to see what we can conclude from this work that they don't tell us in the design literature.



### President's Platter

**JOHN BEASLEY** 



We are losing the last pear tree in our back yard. Last year it got hit with something that turned most of the interior leaves black and stunted new growth. We read that it could eventually kill the tree and now it looks like the new growth is again blighted.

Last night as we were looking at the tree and my wife said, "It looks like we will have to get it cut down". I agreed and started evaluating it for bowl stock – not great, but maybe some small natural edged guys.

It is interesting how wood turners view a tree differently than the rest of the population. We have a very short mourning period when the tree goes down and then a prolonged period of pleasant remembrances as chunks of the tree go to the light shining over our lathe.

This is the time of year when we find the trees that didn't make it through the winter. It's sad to see them not make it, but I hope one will be a big silver maple that will end up heading my way.

"An accident at the lathe can happen with blinding suddenness; respiratory and other problems can build over years."

(From AAW)

# Up Coming Activities at GTW

#### **Next Months Demonstration**

June: Don Derry - Hollow Form and Design

**July:** Neal Brand - Turning Boxes

August: Open

**September:** Don Hawkins - Bowl from a log



### Freedom Pen Turn-a-thon

Saturday, July 20 2013 WoodWorld Dallas 9:00 AM - 4:00 PM

149,595 have been shipped to our troops so far



August 23rd - 25th, Waco TX

#### Lead Demonstrators

Jimmy Clewes Don Derry
Ashley Harwood J. Paul Fennell

Marilyn Campbell Dixie Biggs







# Denton Arts and Jazz Festival 2013

THE BEST EVER

"Gentleman, step up to your lathes and mount your blocks between centers" as the announcer yells to the contestants. The crowd shows a great deal of interest and some were analyzing who might be the fastest GTW woodturner. There may even have been a few bets being passed as everyone picks their favorite to win. As the excitement builds everyone is anxious to see who will turn the fastest and have the best time for turning a car. One, Two, Three, Go....... And the crowd goes wild. Neil Brand and John Solberg start the race. This is some of the excitement at the Golden Triangle Woodturning Booth at the Denton Arts and Jazz festival.

All the kids' faces just beam with excitement when they can pick a totally awesome car made by talented woodturners of GTW. The kids were amazed to be able to say "make me this shape car" and within a few minutes have that shape as a car by one of our great turners. There were also a number of tops that John Solberg brought which really excited the kids. To watch our turners quickly make the fancy tops was a real treat. At times it wasn't clear who had the most fun, the turners making the tops and cars or the kids receiving them. What an awesome sight. Some of our GTW turners also got the privilege to learn how to turn the tops for the first time. It was neat to see the thrill in their faces. I am sure we will see many more tops from the newbie top turners. Some of us even got more 1 on 1 instruction on bowl design and basic bowl turning. The phrase "Ride the Bevel" is so fundamental but at times like these it becomes a constant reminder for better turning technique. Mmmmmm! This could be a great theme for a shirt some day.

The real neat thing about the event is to learn from each other and develop long term friendships. The camaraderie is an awesome thing and really makes this a fun and exciting activity.

I personally want to thank all those who participated. There were lots of hours that went into this event before it ever occurred. Many people spent many hours at the event as well. It is a great testament to the caliber of our members and leaders at GTW. I have listed all who helped and again personally want to thank them for their help.

John Solberg Isabel Nieves
Sam Slovak Bill George
Teddy Thombly Neil Brand
John Lawson Jeff Witcomb
Peter Tkacs Oren Zehner
John Beasley Mike Zunkowski
C.J. Solberg

Now back to the race. And the crowd goes wild again as the cars come closer to finishing. And we have a WINNER! Neil Brand finishes his car in 1:58 and John finishes in a close seconded at 2:04. Everyone cheers for both. Such Showmanship! Such Competitiveness! And such good friends having fun.

Please enjoy the pictures in the newsletter. Also note the 3 Brat Amigos on their way back with lunch.

By: Mike Zunkowski



# Arts and Jazz - Continued

















# Still More Arts and Jazz Pictures















### DO YOU KNOW THAT.....

- ....You can join World of Woodturners (WOW)......In order to do so you need an invitation from a current member. For those who wish to have access to World of Woodturners, please email Sam Slovak at <a href="mailto:sslovak7@msn.com">sslovak7@msn.com</a> and he will facilitate your joining this site and have the notification of membership sent to your email address.
- ....Golden Triangle Woodturners......Participated in the Denton Arts and Jazz Festival April 26<sup>th</sup> 28<sup>th</sup> turning cars and tops for kids. We must have given away 300 cars and received \$400 in donations to reward our efforts. Twelve members turned out in support of the weekend. We had a great time. Consider joining in the fun next year.
- ....Chip Sutherland.....Added his name to our list of mentors. Chip lives in Plano and you can find his contact information on the Mentor list. Chip made those nice collections plates for his church that were highlighted in the last newsletter.
- ....Beads of Courage.....Still has a continuous need for Beads of Courage Boxes. More information on size and shape can be found on the Beads of Courage web page at the following link: <a href="https://www.beadsofcourage.org/pages/woodworkers.htm">www.beadsofcourage.org/pages/woodworkers.htm</a>
- ....Woodturning Design Magazine.....Offers a free on line project. This month it is a "Whatnot Dish". You can download an instruction PDF from the following link: <a href="http://www.woodturningdesign.com/onlineproject/43/43.pdf">http://www.woodturningdesign.com/onlineproject/43/43.pdf</a>
- ....Safety First when turning....An accident at the lathe can happen with blinding suddenness; respiratory and other problems can build over years. Take appropriate cautions when you turn. Safety guidelines are published online at the AAW web site: <a href="http://www.woodturner.org/resources/safety.htm">http://www.woodturner.org/resources/safety.htm</a>
- ....Exotic and Domestic wood identification....Can be found on line at: <a href="http://www.hobbithouseinc.com/personal/woodpics/index.htm">http://www.hobbithouseinc.com/personal/woodpics/index.htm</a>. This includes color-corrected pictures of most the wood we use in turning.
- ....Woodturning Online......Is a great resource for woodturning projects, articles, and helpful information. Check it out at: www.woodturningonline.com

•>------

### Miscellaneous Club Information

#### Bring Back Winners from April GTW Events Calendar 2013

| Ron Read          | Richard Rivera    | May 6:   | GTW Monthly Club Meeting |
|-------------------|-------------------|----------|--------------------------|
| Sam Jones         | Don Hawkins       | May 9:   | GTW Board Meeting        |
| Chas Thornhill X2 | Teddy Twombly     | May 16:  | DAW Monthly Meeting      |
| J.C. Robertson X2 | David Honing      | May 30:  | WNT Monthly Meeting      |
| Peter Tkacs X2    | Neal Brand        | June 3:  | GTW Monthly Club Meeting |
| John Beasley      | Mike Zunkowski X2 | June 13: | GTW Board Meeting        |

### Renew Your Membership

Don't forget to renew your GTW membership. Membership forms can be found at the end of this newsletter and on the GTW web site. Your membership allows us to continue with programs, demonstrations, and events to which we all have become accustomed. Please consider joining AAW as well if you are not currently a member.

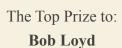


Photos of members from our April meeting



# First Quarter Platter Challenge

We had good response to the quarterly platter turning challenge. There were a total of 14 platters brought for review and our demonstrator was asked to pick what he thought were the three most interesting of the group.





Third place went to:

Jon Lundgren





Second Place went to: **Greg Ammon** 



Congratulations to everyone who participated. They were all winners. Look for another turning challenge again later this year.





# Learning Opportunities

**AAW SYMPOSIUM JUNE 28 - 30 IN TAMPA FLORIDA** 

#### Five Reasons to Attend the AAW Tampa Symposium

#### **#1 Excellent Value**

Held during three full days in the heart of central Florida's signature vacation destinations, the Tampa symposium packs in more high-quality learning opportunities for woodturners than any other event. The only difficulty may be deciding what to see first! sign up early for discounted registration and to access group-rate hotels. At the symposium, you will receive a full-color handout book that includes techniques and insights from demonstrators.

#### **#2 World-Class Demonstrations**

Simply put, no other event will offer as many opportunities to learn from the best turners in the world. With more than eighty of the most talented and inspirational demonstrators and with well over 100 rotations in all, you will have more opportunities than anywhere else to observe, ask questions, and interact with top experts.

#### **#3 Learn New Skills**

Personally tailor your experience by choosing the demonstrations and panel discussions that hold the greatest possibility to learn the tips and techniques you need for woodturning success.

#### **#4 World's Largest Instant Gallery**

The Instant Gallery is enormous - bring three pieces of your work to share! Themed exhibits will draw collectors and galleries from across the country, an opportunity for your work to be noticed and for you to view pieces created by the world's most inspirational artists.

#### **#5 More than Fifty Vendors**

The tradeshow will include more than fifty vendors. See and test the latest tools, equipment, and woodturning supplies. There is no substitute for holding tools in your own hands and for having experts demonstrate tricks and techniques. Wood - there will truckloads of treasures to select from!



### **Questions and Answers**

Reprint from AAW WoodTurning Fundamentals (March/April 2013)

#### **Question:**

How do I get the design and proportions correct? I tried a pepper mill from the earlier issue and it looks odd. The balance just is not what it should be.

A WoodTurner FUNdamentals reader

#### **Answer:**

Great question. The solution I'll propose isn't just for newcomers but for all woodturners yet exceptionally important to the newer turners. Do your design on paper, the computer, your iPad, or whatever. Designing at the lathe is the most difficult place to be successful, particularly when your "mind to execution" skills are being developed. I suggest you draw your desired results on a piece of paper, making as much iteration as necessary until you are pleased with the result. Do it full scale or any scale appropriate to the size your finished turning will be. The picture will tell no lies. If you like the proportions, size, curves, details, or whatever at a 1:1 scale on the paper, you'll likely be happy, if the wood result mirrors your sketch. You now have a pattern that you measure from or cut out to make templates from to take to the lathe. If you want to make a handy template, use some spray adhesive and stick your drawing to cardboard. With an Exacto knife, cut your template. What often works best is a negative image of the finished part from one side of the axis of rotation. Whether you hold it up periodically against the turning or simply check visually, you now have something a bit more reliable than your "vision of the result" to work with. You also have something to use over and over should you decide you really like the result and want to do additional pieces. The template is low cost, adaptable, and easily stored. It lets you worry more about the successful cutting technique than the combination of the design, anchor, bevel, cut, etc.

Kurt Hertzog AAW Board Member

Editor Note: I thought this would be a good article to pass along in light of John Beasley's demonstration.



## **GTW Classified Ads**

### FOR SALE JET MINI VS LATHE



#### JET JML1014 VSI ELECTRONIC VARIABLE SPEED MINI LATHE

WITH STANDARD: DRIVE CENTER LIVE CENTER TOOL REST

**ACCESSORIES:** 25" BED EXTENSION STAND NOCKOUT BAR STAND EXTENSION FACE PLATE

**PLUS THE FOLLOWING** 

GRIZZLY/VICMARC CHUCK

IN EXCELLENT CONDITION **NEW LIST PRICE \$985** 

ALL FOR **\$640** 

All or none, will not divide

Glynn Cox 817-337-0210 thumb9@verizon.net

### FOR SALE

**EXCELLENT CONDITION TORMEK T-3** SHARPENING SYSTEM



INCLUDING STANDARD: SE-76 SQUARE EDGE JIG WM-200 ANGLE MASTER TORMEK HANDBOOK SHARPENING DVD1.1

PLUS OTHER ACCESSORIES: TTS-100TURNING TOOL SETTER SVD-185 GOUGE JIG SV-50 MULTI JIG SVM-45 KNIFE JIG SP-650 STONE GRADER TT-50 TRUING TOOL BASE WITH 2 DRAWERS SHARPENING INSTRUCTION

**NEW LIST PRICE \$764+ MY PRICE \$450** 

> All or none, will not divide Glynn Cox 817-337-0210 thumb9@verizon.net



# Pictures from the April Meeting









# GTW Mentoring Program

#### DO YOU NEED HELP WITH A TURNING PROJECT? JUST ASK!

The members listed below have offered their time and expertise and are willing to be a mentor to other members. Please contact the mentor directly. For More information check the GTW web site.

| Sharon Ayres    | Dallas            | 214-707-0776 | ladywithlathe@aol.com    |
|-----------------|-------------------|--------------|--------------------------|
| John Beasley    | Denton            | 940-387-7062 | rbeasley15@verizon.net   |
| Neal Brand      | Denton            | 940-383-1248 | neal@unt.edu             |
| Glynn Cox       | Roanoke           | 817-337-0210 | thumb9@verizon.net       |
| Don Hawkins     | Gainesville       | 940-665-3033 | ddhawkins@sbcglobal.net  |
| John Horn       | N. Richland Hills | 817-485-7397 | johnhorn@flash.net       |
| John Solberg    | Denton            | 940-387-3089 | betweencenters@gmail.com |
| Chip Sutherland | Plano             | 214-495-8765 | woodchipper518@gmail.com |
| Peter Tkacs     | Denton            | 940-271-4728 | petertkacs@gmail.com     |

#### Thank You For Volunteering your Time and Expertise!!

If you are interested in becoming a mentor please let one of the board members know.



### GTW is now on facebook

Find us at: **Golden Triangle Woodturners**Follow us for up to date club information.

# Golden Triangle Woodturners

#### **CLUB INFORMATION AND CONTACTS**

#### 2013 Club Officers

| President      | John Beasley   | 940-387-7062 | rbeasley15@verizon.net      |
|----------------|----------------|--------------|-----------------------------|
| Vice President | Sam Slovak     | 940-484-0805 | sslovak7@msn.com            |
| Secretary      | Mike Nelson    | 214-387-9077 | nelson6753@sbcglobal.net    |
| Treasurer      | Chris Morgan   | 940-321-1151 | chris.morgan@centurytel.net |
| Activities     | Mike Zunkowski | 214-205-5893 | txzonkers@gmail.com         |
| Membership     | Mike Nelson    | 214-387-9077 | nelson6753@sbcglobal.net    |
| Librarian      | Peter Tkacs    | 214-662-2200 | petertkacs@gmail.com        |
| Newsletter     | John Solberg   | 940-387-3089 | betweencenters@gmail.com    |
| Past President | Neal Brand     | 940-383-1248 | nealbrand70@gmail.com       |
|                |                |              |                             |



Don't forget to support the vendors who support us!



# Golden Triangle Woodturners



### Membership Application 2013

| Name:<br>Address                            |   | Spouse:  |
|---|---|--|
| City:                                       |   | Zip Code:  |
| Phone                                       | Home:<br>Work:<br>Cell:   |  |
| E-Mail:                                     |   |  |
| Your Oc                                     | cupation:   | Full Time ( ) Retired ( )  |
| How long                                    | have yo   | r of AAW? Yes() No()<br>u been turn <u>ing?</u><br>do you have?  |
| Can you<br>Can we c                         | you skill le<br>uld you lil<br>suggest a<br>contact yo<br>e box if y                | Beginner ( ) Intermediate ( ) Advance ( ) ke to see at our club meetings?  a demonstrator?  but o help with special events? Yes ( ) No ( ) ou do NOT want to be listed in the online roster ( )                                    |
| Can you<br>Can we c<br>Check th<br>Would yo | you skill le<br>uld you lil<br>suggest a<br>contact yo<br>e box if y<br>ou be willi | Beginner ( ) Intermediate ( ) Advance ( ) ke to see at our club meetings?  a demonstrator?  but to help with special events? Yes ( ) No ( )  |
| Can you<br>Can we c<br>Check th<br>Would yo | you skill le<br>uld you lil<br>suggest a<br>contact yo<br>e box if y<br>ou be willi | Beginner ( ) Intermediate ( ) Advance ( ) ke to see at our club meetings?  a demonstrator?  but o help with special events? Yes ( ) No ( ) ou do NOT want to be listed in the online roster ( ) ing to be a Mentor? Yes ( ) No ( ) |